

# Transportation Valve Type 309.40 & 41 PN 25 & Class 150

Phönix Valve Group Am Stadtbruch 6 34471 Volkmarsen Phone: web:

+49 5693 988 0

web: <a href="www.phoenix-valvegroup.com">www.phoenix-valvegroup.com</a>
eMail: <a href="mailto:info@phoenix-valvegroup.com">info@phoenix-valvegroup.com</a>



## Model 309.40 & 41

For top loading of Rail Cars and Road Tankers

Applications & Design Features



TPED 2010/35/EU



#### **Applications**

Model 309.40 & 41 is designed for the safe rail and road transport of hazardous materials involving lethal, toxic, corrosive, or inflammable fluids.

The most common applications are

- Dry Chlorine (Cl2) liquid or gas service temperature -40°C to 120°C / -40°F to 248°F
- Anhydrous Hydrofluoric acid (HF)
- Phosgene (COCI2)
- Methyl Mercaptan (CH4S)
- Vinyl Chloride (C2H3Cl)
- Ammonia (NH3)
- Sulphur Dioxide (SO2)
- Propane (C3H6)
- Butane (C4H10)
- fluids of similar nature.

Model 309.40 & 41 is a combination of a spring loaded Ball Check Valve and a pneumatically operated Bellows Sealed Angle Valve. Both are mounted separately to the manway cover of the portable tank. The Check Valve is located directly underneath the Angle Valve and flush mounted with the top of the manway cover. This protects the integrity of the Check Valve and prevents product spill in the event that an accident (e.g. roll over) damages the above mounted Angle Valve. The torsion-proof multiple-wall hydroformed Bellows reliable prevents stem leakage. Metal-to-metal or soft seating are available seating options for the Angle Valve.

Model 309.40 & 41 conforms with TPED 2010/35/EU, GEST 17/492, EN 14432 DIN 26028 and CEFIC UN 14 and has been approved by Euro Chlor for compliance with the requirements for the transport of liquid chlorine. In addition the valve is approved by several European railways for use within their respective territories.

#### **Design features**

#### Bellows

- exposed/flushed to product flow for self cleaning
- multiple walls and hydroformed bellows
- up to 20.000 bellows operations guaranteed

#### **Bodies**


- bodies are one-piece forgings or castings with larger than required wall thickness and integral flanges
- no welds in pressure boundary

#### Seats

- angle valve disc either with soft seal or metal-to-metal seal
- knife edge seat for bubble-tight shutoff
- replaceable disc for inexpensive maintenance
- internal spring loaded Ball Check Valve with soft seal PTFE ball

#### Actuator

- internal Diaphragm Actuator
- fail position close
- with locking cap to prevent involuntarily opening during transport



= zero emissions, zero seat leakage, low maintenance

# Transportation Valve Bellows Sealed

Model 309.40 & 41

For top loading of Rail Cars and Road Tankers

**Applications & Design Features** 



TPED 2010/35/EU



#### Function

Model 309.40 & 41 is a combination of an air-to-open, fail-to-close Angle Globe Valve and an independently mounted Ball Check Valve. The Check Valve is flush-mounted with the top of the manway cover directly below the Angle Valve. Both valves are fail closed by spring load. During transport the Angle Valve Stem is additionally secured with a transport Locking Cap to avoid an involuntary opening. For loading or unloading the actuator can be operated with dry clean air (80-100 psi / 5,5-7 barg) or Nitrogen. The supply pressure forces the stem downwards, lifting the angle valve disc from its seat and – with further downward movement - opens the Check Valve. On air failure the springs of the Angle Valve and the Check Valve reseat both valves independently and simultaneously into their seats.

If no air supply is available the valve can be operated with the Manual Override (see figure). the device is mounted onto the top of the valve, replacing the transport locking cap. It has a build-in trip device to operate as a quick-closing element for emergency operation. A strong release cord or wire rope must be connected to the spring lock of the trip device to enable remote operation. Once the trip device is released both valves are shut immediately.

#### **Quick Closing & Manual Opening Device**

#### **Applications as Emergency Closing Mechanism**

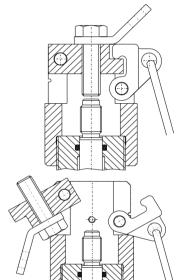
- A ripcord shall be attached to the spring lock to enable a safe distance operation
- In case of an emergency pull the ripcord to unlock the safety device
- Valve closes in a fraction of a second by spring force

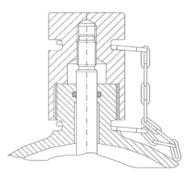
#### **Applications as Manual Opening Mechanism**

- For opening mechanism turn the hexagon bolt on top clockwise
- For closing mechanism turn the hexagon bolt on top anticlockwise

## **Transport Locking Device**

- Prevents involuntarily opening during transport caused e.g. by shocks from the rails or similar
- To be screwed-on after each loading /unloading procedure and tightened by hand





Model 309.40 & 41

For top loading of Rail Cars and Road Tankers





# TPED 2010/35/EU

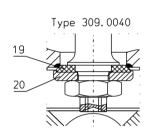


**Options** 

Other customer specific designs on request! Other materials per customer requirements are available!

#### Notes

Phönix reserves the right to change product design and specification without notice!



#### **Materials**

Part Name	low temp. Carbon steel		
	-40°C up to 120°C	-40°F up to 248°F	
Body / Ball Valve	1.6220	A352 LCC	
Seat	1.4541	AISI 321	
Cylindric bolt	A4-70	A4-70	
Spring	1.4310	A313	
Ball	SIL C 4400 / PTFE	SIL C 4400 / PTFE	
Body / Angle Valve	1.6220	A352 LCC	
Seat overlay	1.4316	AWS 308LSi	
Bonnet	1.0566	A350 LF2	
Soft disc (0040)	PTFE	PTFE	
Disc support (0040)	1.0715	AISI 1213	
Hard Disc (0041)	2.4819	Hastelloy C-276	
Gasket (0041)	SIL C 4400 / PTFE	SIL C 4400 / PTFE	
Stem	1.4541	AISI 321	
Bellows	2.4819 / 2.4360	Hastelloy C-276 / UNS N04400	
Hat with welding	1.0460	A105	
Gasket	SIL C 4400 / PTFE	SIL C 4400 / PTFE	
Spring	1.4310	A313	
O-Ring	Neoprene	Neoprene	
Gasket	SIL C 4400 / PTFE	SIL C 4400 / PTFE	
Stud bolt	8.8	8.8	
6 Cap nut	6	6	
9 Stud bolt	1.7225	A320 L7M	
1 Cylindric bolt	8.8	8.8	
Diaphragm	EPDM - fabric	EPDM - fabric	
Gasket	Foam rubber	Foam rubber	
O-Ring	VITON-FKM-FPM 85	VITON-FKM-FPM 85	
	Body / Ball Valve Seat Cylindric bolt Spring Ball Body / Angle Valve Seat overlay Bonnet Soft disc (0040) Disc support (0040) Hard Disc (0041) Gasket (0041) Stem Bellows Hat with welding Gasket Spring O-Ring Gasket Stud bolt 6 Cap nut 9 Stud bolt 1 Cylindric bolt Diaphragm Gasket	-40°C up to 120°C	

# Transportation Valve Bellows Sealed

## Model 309.40 & 41

For top loading of Rail Cars and Road Tankers

PN25 & Class 150 Size DN40 & NPS 11/2



## TPED 2010/35/EU

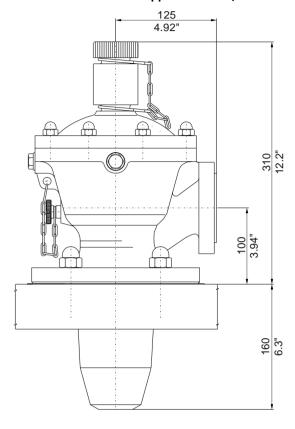


#### Testing / Marking

- test and design acc. to DIN EN 14432, GEST 17/492
- standard tests acc. to DIN EN 14432, GEST 17/492, DIN EN 12266
- marking acc. to TPED, DIN EN 14432, GEST 17/492

#### Preservation

- drying at a temperature of 120°C (248°F) for at least 3 hours
- stuffing of drying agents (silica gel) into the valve
- blanking of inlet and outlet orifice with suitable gaskets and bolted flanges to avoid entry of moisture into the valve
- disc secured in closed position
- unfinished surfaces protected against rust
- lubrication with chlorofluorinated grease



#### Technical data & weight & flow coefficient

Size	DN40 / NPS 11/2	
Rating	PN25 / Class 150	
Flow rate	$K_V = 23 \text{ m}^3\text{/h}$ / $C_V = 27 \text{ US Gal/min with flow through both valves}$	
Service temperature	-40°C to 120°C / -40°F to 248°F for standard material configuration	
Weight	38 kg / 84 lbs	

## **Standard connections**

Ball	Check	Valv
Duii	OHOUN	T CI I

To manway cover Flange DN80 PN25/40, lower side tongue, upper side groove per DIN2512 To suction pipe Butt welding end for pipe DN40 per DIN EN12627 or NPS 11/2 per ASME B16.25

# **Angle Valve**

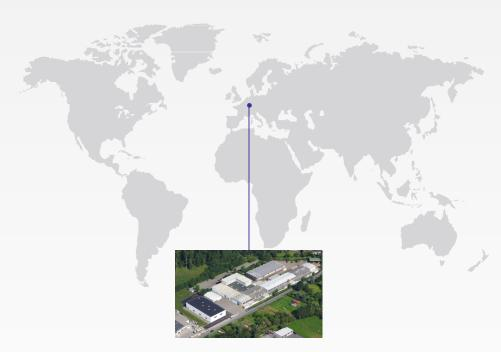
To Check Valve Flange DN80 PN25/40, tongue per DIN2512 Flange DN40 PN25 DIN2501 form D or NPS 11/2 Class 150 ASME B16.5 RF To loading rack

#### Pneum. actuator

3 holes with G % or NPT % To air supply

# Contact us





Volkmarsen, Germany

# **Sales and Operations**

#### Phönix Valve Group GmbH

Volkmarsen, Germany Phone: +49 5693 988 0

Email: <u>info@phoenix-valvegroup.com</u> Website: <u>www.phoenix-valvegroup.com</u>

#### **PAW SARL**

Genay Cedex, France Phone: +33 437 408 195

Email: <a href="mailto:commercial@phoenix-valvegroup.com">commercial@phoenix-valvegroup.com</a>

Website: www.phoenix-valvegroup.com

#### Phönix Armaturen Werke-Bregel GmbH

Volkmarsen, Germany Phone: +49 5693 988 0

Email: <u>info@phoenix-valvegroup.com</u> Website: <u>www.phoenix-valvegroup.com</u>

#### Daume Regelarmaturen GmbH

Volkmarsen, Germany Phone: +49 5693 988 0

Email: <u>info@phoenix-valvegroup.com</u> Website: <u>www.phoenix-valvegroup.com</u>

#### Strack GmbH

Volkmarsen, Germany Phone: +49 5693 988 0

Email: <u>info@phoenix-valvegroup.com</u> Website: <u>www.phoenix-valvegroup.com</u>

#### Solent & Pratt Phönix Ltd.

Volkmarsen, Germany Phone: +49 5693 988 0

Email: <u>info@phoenix-valvegroup.com</u> Website: <u>www.phoenix-valvegroup.com</u>









While this information is presented in good faith and believed to be accurate, Phönix Valve Group GmbH, does not guarantee satisfactory results from reliance on such information. Nothing contained herein is to be construed as a warranty or guarantee, expressed or implied, regarding the performance, merchantability, fitness or any other matter with respect to the products, nor as a recommendation to use any product or process in conflict with any patent. Phönix Valve Group GmbH, reserves the right, without notice, to alter or improve the designs or specifications of the products described herein.